## SARAYA

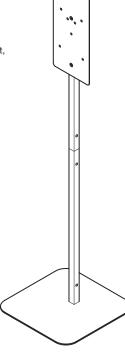
Dispenser Stand

## TS-1390

## **Instruction Manual**

Thank you very much for purchasing the Saraya TS-1390 Dispenser Stand.

You are urged to thoroughly read this instruction manual before operating the TS-1390. Keep this instruction manual handy for future reference. If you have any questions about the unit, please consult your sales representative.



| Parts & Accessories      |
|--------------------------|
| •Panel ····· 1           |
| •Stand tube 1            |
| •Stand platform ······ 1 |
| •Screws10                |
| •Label1                  |
| almost superior manuful  |

# •Instruction manual ·····

## Safety precautions

Thoroughly read these safety precautions before using the unit. The precautions stated in this manual describe important safety information and you are advised to abide by it.

■The degree of harm or damage caused by improper use is classified by the following symbols.

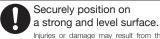
| .,               |  |  |
|------------------|--|--|
| <b>⚠</b> Warning | Improper handling will result in serious injury or death.  |  |
| <b>⚠</b> Caution | Improper handling will result in injury and/or property damage.  |  |
| Symbols Symbols  | lever ttempt this Ex. \( \bigcirc\) \( \bigcirc\) Be sure to follow directions Ex. \( \bigcirc\) \( \bigcirc\) |  |





Do not use the unit except for its designated purpose.

Usage outside the unit's specifications may cause injury or unit malfunction.





Do not install near open flames or near anything that generates sparks.

Injuries or damage may result from the unit falling or tipping.

Warning



May cause damage or fire. Just in case, keep a fire extinguisher nearby.

Installation precautions





Do not install where directly exposed to sunlight or high temperatures. May cause unit malfunction

## **Specifications**

| Item       | Details                           |
|------------|-----------------------------------|
| Name       | Dispenser Stand                   |
| Model      | TS-1390                           |
| Dimensions | W350 × D350 × H1390mm             |
| Weight     | Approx. 6kg (excluding packaging) |
| Materials  | Panel Painted steel               |
|            | Stand tube Painted steel          |
|            | Stand platform Painted steel      |
| Dispensers | Indicated by Saraya Co., Ltd.     |

\*Specifications are subject to change without notice or any obligation on the part of the



Get more information here.

2-2-8 Yuzato, Higashisumiyoshi-ku, Osaka 546-0013 Japan Saraya Co., Ltd. Phone: +81-6-6703-6556 URL: http://www.saraya.com/

Hours: Weekdays (Except for holidays) 09:00~18:00

Please call for information on using this product and maintenance.

2020107-00/JT

#### Safety precautions

#### Usage precautions



May cause unit deformation.



Do not pour water on the unit.

May cause fire or malfunction.



Never install this product near sources of open flames such as candles, incense, insect candles, or cigarettes.



Use only no-touch dispensers approved by Saraya.

Other dispensers may cause damage or injury due to falling.



to falling.

Do not place or hang items on the unit.



Do not drop or subject to strong impact.

May cause fire or malfunction.



Perform regular maintenance.

In order to maintain the unit's safety and quality, perform regular inspections and cleaning.



Do not use thinner, benzine, petroleum, powder soap, polishing powder, non-neutral detergent, boiling water, acids, alkaline materials and brushes.

May cause surface scratches, rust and

### Relocation and repair precautions





Do not disassemble, repair or modify the unit.

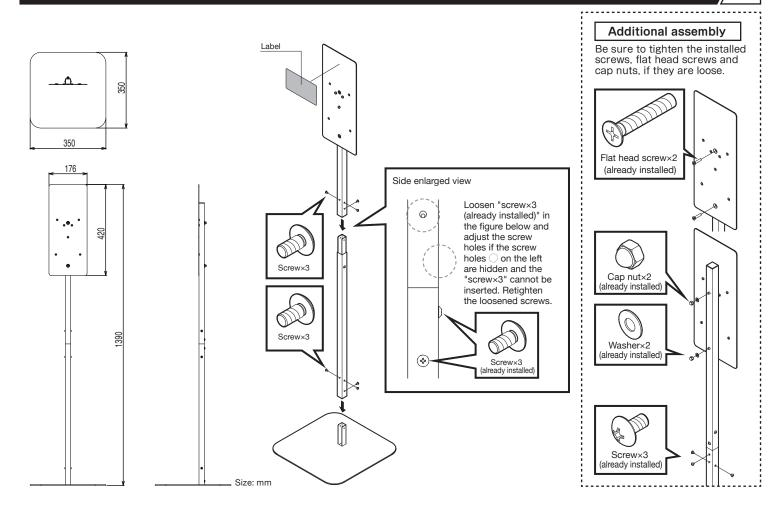
The unit may breakdown. If you have any questions about the unit, please consult your sales representative.

#### Disposal precautions



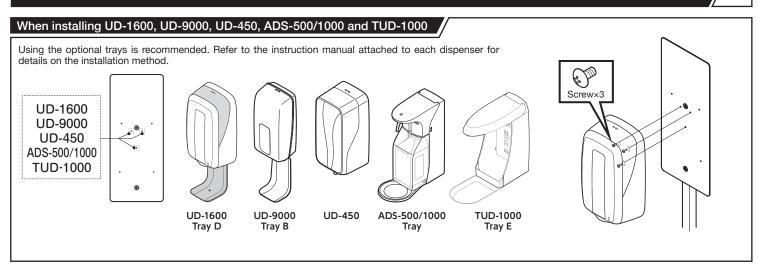


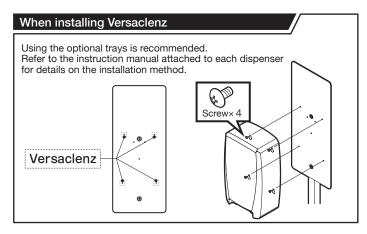
Obey the laws and regulations in your country and area when disposing of the unit.





2





## **Maintenance**

3

Maintenance regularly. Leaving disinfectant or water on the unit for a long time may cause rust or discoloration. Any dirty areas should be cleaned with a dry, soft cloth. Heavy stains should be cleaned withneutral detergent and water, wiped with a moist towel, and dried.